LS722LED Magnolia

Wallmount











The LS722LED is a compact, adjustable, direct or indirect accent used for grazing walls or other accent illumination tasks. Installation is via ½" NPT, making it ideal for halogen retrofit and new construction alike. The luminaire is constructed from either copper or powder coated aluminum, providing a variety of aesthetic options. This luminaire is ideal for use in modern architectural designs, and now features new Lumascape d5 driver technology for advanced dimming and control options.

Specifications

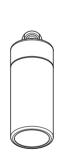
•					
Lamp Source	6 W LED □ White (4 300 K typical) ■ Warm white (3 000 K typical) ■ Blue (470 nm) Other colors by request				
Approved Use	Suitable for wet locations				
Control Options	0-10 V On-site or factory-programmable brightness				
	,,, ,				
IP Rating	IP65				
Construction	Powder coated aluminum ■ Black ■ Silver Polished copper				
Installation Type	1/2" NPT				
Remote Transformers / Power Supplies Order separately	LSLED-15V20W277 J-box power supply for non-dimming applications				
Ambient Operating Temperature	-40 °F to 104 °F (-40 °C to 40 °C)				
Photometrics	Refer to www.lumascape.com				

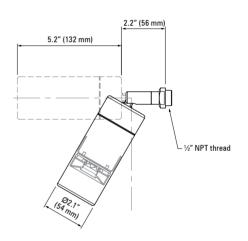
Any luminaire can become hot - take care with appropriate use and placement

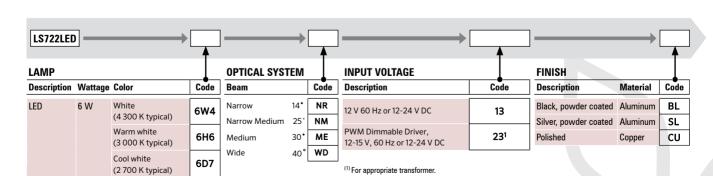
6B4

Blue (470 nm)





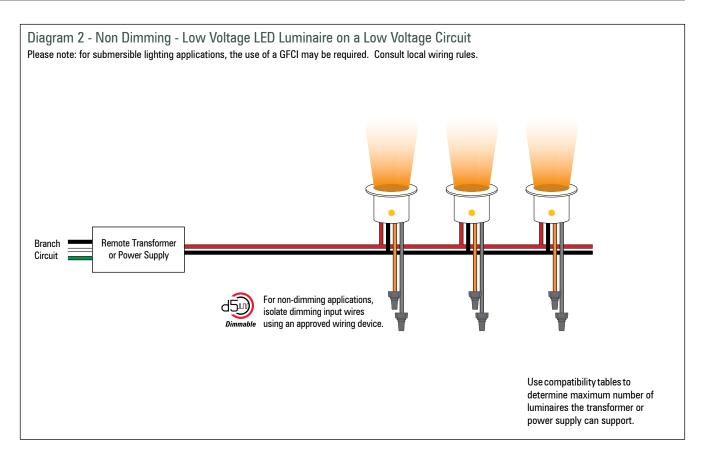


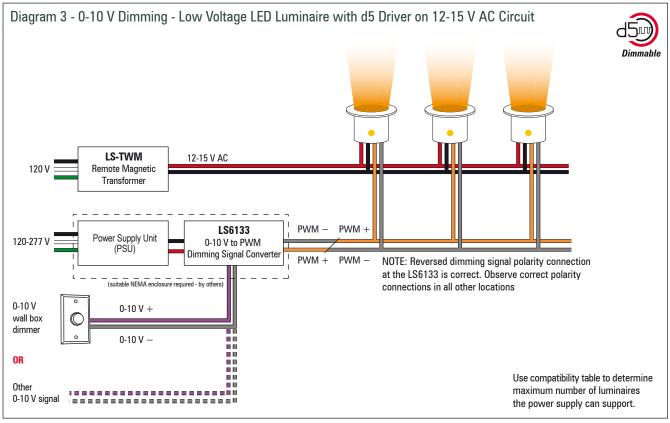


Wiring Diagram Reference

Input Voltage	LED Color	Control Type	Wiring Diagram		
23	Single Color	Non Dim	2		
23	Single Color	0-10 V	3,4		

www.lumascape.com 18 Jan 2017





NOTE: The above diagrams are intended to show electrical pathways between luminaires and ancillary devices. These diagrams are <u>not</u> intended to show type or color of cord/wire, wire gauge or approved use of the cord/wire supplied with luminaires.

Consult the luminaire-specific cutsheet or the factory for detailed specifications.

Diagram 4 - 0-10 V Dimming - Low Voltage LED Luminaire with d5 Driver on 24 V DC Circuit 24 V DC + Power Supply Unit (PSU) 120-277 V 24 V DC LS6133 PWM -PWM + 0-10 V to PWM **Dimming Signal Converter** PWM -NOTE: Reversed dimming signal polarity connection (suitable NEMA enclosure required - by others) at the LS6133 is correct. Observe correct polarity connections in all other locations 0-10 V wall box dimmer OR Use compatibility table to determine Other maximum number of luminaires 0-10 V signal the power supply can support.

NOTE: The above diagrams are intended to show electrical pathways between luminaires and ancillary devices. These diagrams are <u>not</u> intended to show type or color of cord/wire, wire gauge or approved use of the cord/wire supplied with luminaires.

Transformers and Power Supplies for Low Voltage LED Luminaires

The following list of transformers and power supplies are for use with luminaires specifically described as being compatible with either 12 V AC (wirewound only) transformers or with 12-24 V DC power supplies. Compatibility will be noted in the ordering code of the luminaire concerned, and will typically be referenced by Voltage Code '13' or '13-DIM'. In the case of '13-DIM' additional components may be required. Refer to the applicable wiring diagram/s.

Compatibility with each transformer or power supply is indicated by the value mentioned, representing the maximum number of luminaires that may be powered from each transformer or power supply. Please note, this does not take into consideration voltage drop or ampacity limits of the branch circuit. For assistance, please contact factory.

	Wall Mounted Landscape Lighting Transformers		Wall Mounted Transformers				Direct Burial Transformer	
	LS-TWM-1-300	LS-TWM-2-600	LS-TWM-3-900	LS-TWM-50	LS-TWM-100	LS-TWM-150	LS-TDB1-300	LS-TWM-250
Input Voltage	120 V, 60 Hz	120 V, 60 Hz	120 V, 60 Hz	120 V, 60 Hz	120 V, 60 Hz	120 V, 60 Hz	120 V, 60 Hz	120 V, 60 Hz
Output Voltage	12/13/14/15 V 60 Hz	12/13/14/15 V 60 Hz	12/13/14/15 V 60 Hz	12 V, 60 Hz	12 V, 60 Hz	12 V, 60 Hz	12 V, 60 Hz	12.5 V, 60 Hz
Wattage	1 x 300 W circuit	2 x 300 W circuits	3 x 300 W circuits	50 W	100 W	150 W	250 W	300 W
LS722LED	23	46	69	3	7	11	19	23