



With universal input voltage ranging from 120-277V, this 120W 50/60 Hz power supply has a 12V, 24V, 30V and 48 V DC output. Designed for wall mount installations, this power supply has an IP65 protection rating and should be installed in a dry environment.

Features Include:

- Constant voltage
- Metal housing with class design
- Built-in active PFC function
- Class 2 power unit
- IP67 / IP65 protection rating for indoor or outdoor installations
- Functions options output adjustable via potentiometer, 3-in-1 dimming, timer dimming
- Typical lifetime > 62,000 hours
- 7-year warranty

























Output

Gathat						
DC Voltage	12V	24V	30V	48V		
Rated Current	16A	10A	8A	5A		
Ripple & Noise	150mVp-p	150mVp-p	250mVp-p	250mVp-p		
Voltage Adj. Range	Adjustable for	Adjustable for A-Type only (via built-in potentiometer)				
Voltage Tolerance ³	±2.5%	±1.0%	±1.0%	±1.0%		
Line Regulation	±0.5%	±0.5%	±0.5%	±0.5%		
Load Regulation	±2.0%	±1.5%	±0.5%	±0.5%		
Setup, Rise Time ⁶	1000ms, 80ms	1000ms, 80ms/115 V AC 500ms,80ms/230 V AC				
Hold Up Time (Typical)	152ms / 115 V A	152ms / 115 V AC, 230 V AC				

Input

·				
DC Voltage	12V	24V	30V	48V
Voltage Range⁵	90 ~ 305 V AC	127 ~ 431 V DC (R	Refer to static char	racteristics on page 7).
Frequency Range	47 ~ 63 Hz			
Power Factor (Typ.)	PF≥0.98/115 V AC, PF≥0.95/230 V AC, PF≥0.92/277 V AC @ full load (Refer to power factor (PF) characteristics on page 7)			
Total Harmonic Distortion	THD< 20% (@ load≥50% / 115 V AC,230 V AC; @ load≥75% / 277 V AC)			
Efficiency (Typ.)	90%	92.5%	92.5%	93%
AC Current (Typ.)	4A / 115 V AC 2A / 230 V AC 1.2A / 277 V AC			
Inrush Current (Typ.)	COLD START 75A(twidth=570µ s measured at 50% lpeak) at 230 V AC; Per NEMA 410			
Maximum Number of PSUs on 16A Circuit Breaker	2 units (circuit breaker of type B) / 4 units (circuit breaker type C) @230 V AC			
Leakage Current	<0.75mA / 277 V AC			



Protection

DC Voltage	12V	24V	30V	48V	
Over Current	95 ~ 108%				
	Constant current limiting, recovers automatically after fault condition is removed				
Short Circuit	Hiccup mode, recovers automatically after fault condition is removed				
Over Voltage	27 ~ 34V	33 ~ 39V	55 ~ 63V		
	Shut down and latch off o/p voltage, re-power on to recover				
Over Temperature	Shut down o/p voltage, recovers automatically after temperature goes down				

Environment

DC Voltage	12V	24V	30V	48V	
Working Temperature	Tcase = -40° +90°C (Refer to Output Load vs. Temperature on page 5)				
Max Case Temperature	Tcase = +90°C				
Working Humidity	20~95% RH non-condensing				
Storage Temperature Humidity	-40 ~ +80°C, 10 ~ 95% RH				
Temperature Co-efficient	±0.03%/°C (0 ~ 50°C)				
Vibration	10 $^{\sim}$ 500Hz, 5G 12min./1cycle, period for 72min. each along X, Y, Z axes				

Safety & EMC

DC Voltage	12V	24V	30V	48V	
Safety Standards ⁸	UL1012, CAN/CSA-C22.2 No. 107.1-01, UL8750(type"HL"), CSA C22.2 No. 250.0-08; EN/AS/NZS 61347-1,EN/AS/NZS 61347-2-13 independent (except for HLG-240H C type); UL60950-1(except for AB type),UL8750,TUV EN60950-1;GB19510.1?GB19510.14; IP65 or IP67;J61347-1,J61347-2-13,BIS IS15885(for 48V only),EAC TP TC 004,KC61347-1,KC61347-2-13(except for AB,C,D-type) approved				
Withstand Voltage	I/P-O/P:3.75K V AC I/P-FG:2K V AC O/P-FG:1.5K V AC				
Isolation Resistance	I/P-O/P, I/P-FG, O/P-FG:100M Ohms / 500VDC / 25°C/ 70% RH				
EMC Emission ⁸	Compliance to EN55015, EN55032 (CISPR32) Class B, EN61000-3-2 Class C (@ load≥50%) ; EN61000-3-3, GB17743 and GB17625.1,EAC TP TC 020;KC KN15,KN61547(except for AB,C,D-type)				
EMC Immunity	level (surge in	to EN61000-4-2,3,4,5, mmunity Line-Earth 4k I7(except for AB,C,D-t	(V, Line-Line 2KV) EA	, ,	

Others

DC Voltage	12V	24V	30V	48V	
MTBF	729.2K hrs min. Telcordia SR-332 (Bellcore) ; 209.7K hrs min. MIL-HDBK-217F (25°C)				
Dimension	244.2mm x 68mm x 38.8mm (LxWxH) HLG-240H-Blank/A/B				
Packing	1.3 kg; 12pcs/16.6 kg/0.84CUFT(HLG-240-Blank/A/B) 1.23 kg; 12pcs/15.8 kg/1.16CUFT(HLG-240 C-Type)				



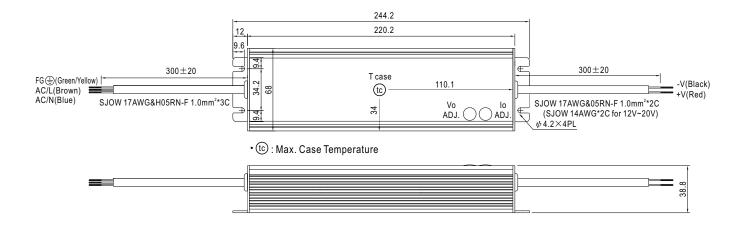
Notes

- 1. All parameters NOT specifically mentioned are measured at 230 V AC input, rated current and 25°C of ambient temperature.
- 2. Ripple & noise are measured at 20 MHz of bandwidth by using a 12" twisted pair-wire terminated with a 0.1uf & 47uf parallel capacitor.
- 3. Tolerance: includes set up tolerance, line regulation and load regulation.
- 4. Please refer to "DRIVING METHODS OF LED MODULE"
- 5. De-rating may be needed under low input voltages. Please refer to "STATIC CHARACTERISTIC" section for details.
- 6. Length of set up time is measured at first cold start. Turning ON/OFF the driver may lead to increase of the set up time.
- 7. The driver is considered as a component that will be operated in combination with final equipment. Since EMC performance will be affected by the complete installation, the final equipment manufacturers must re-qualify EMC Directive on the complete installation again.
- 8. To fulfill requirements of the latest ErP regulation for lighting fixtures, this LED driver can only be used behind a switch without permanently connected to the mains.
- 9. This series meets the typical life expectancy of >62,000 hours of operation when Tcase, particularly tc point (or TMP, per DLC), is about 75°C or less.
- 10. Please refer to the warranty statement on MEANWELL's website at: http://www.meanwell.com
- 11. The ambient temperature derating of 3.5°C/1000m with fanless models and of 5°C/1000m with fan models for operating altitude higher than 2000m (6500 ft).
- 12. For any application note and IP water proof function installation caution, please refer to user manual before using: https://www.meanwell.com/Upload/PDF/LED_EN.pdf



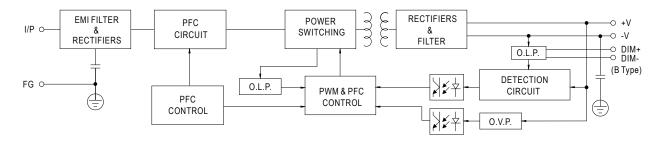


Technical Drawings



Block Diagram

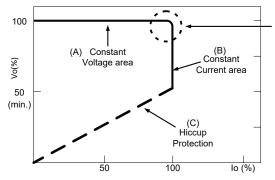
Fosc: 100KHz





Driving Methods of LED Module

☑ This series is able to work in either Constant Current mode (a direct drive way) or Constant Voltage mode (usually through additional DC/DC driver) to drive the LEDs.

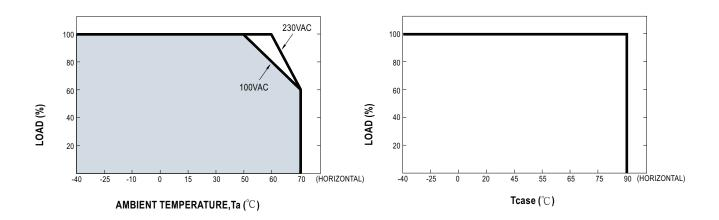


In the constant current region, the highest voltage at the output of the driver depends on the configuration of the end systems.

Should there be any compatibility issues, please contact Lumascape.

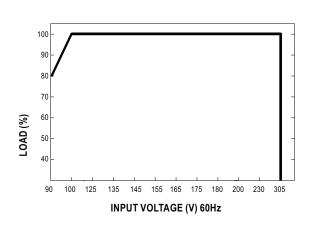
Typical output current normalized by rated current (%)

Output Load vs. Temperature



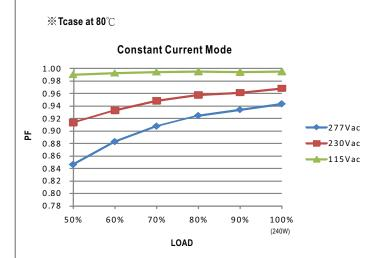


Static Characteristics



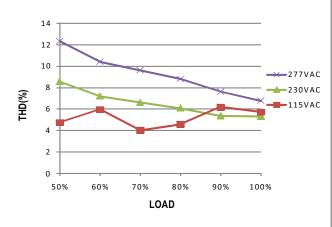
 $\ensuremath{\mathbb{X}}$ De-rating is needed under low input voltage.

Power Factor (PF) Characteristics



Total Harmonic Distortion (THD)

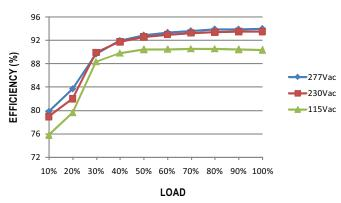




Efficiency vs. Load

 $\rm HLG\text{-}240H$ series possess superior working efficiency that up to 93.5% can be reached in field applications.

¾ 48V Model, Tcase at 80°C





Lifetime

