

The Faisca F3 is an intelligent, ultra-high-output marker light with a simple yet elegant design. The plug-and-play electrical connections enhance the quick and easy installation process by preventing incorrect connections. Leader cables of up to 492' (150 m) give greater flexibility during installation as power supplies and control equipment can be housed well away from the luminaires. High-quality Luxeon® LEDs achieve high-intensity colors that are beautiful, rich and vibrant. All 16 LEDs can be controlled independently to provide extremely dynamic twinkling effects.

From highlighting architectural elements to super-smooth crossfades and color flows, imagination is the only limit to what can be achieved with a combination of luminaires in a PowerSync^{m5} LV network.


Performance

Static White & Color ¹	Transpar	ent Flat Lens	Diffused Dome Lens		
	Lumen Output (Im)	Efficacy (Im/W)	Lumen Output (Im)	Efficacy (Im/W)	
2,700 K (80 CRI)	335	82	200	47	
3,000 K (80 CRI)	360	88	215	51	
4,000 K (80 CRI)	405	98	240	57	
5,000 K (80 CRI)	385	94	230	54	

 $^{\scriptscriptstyle 1}$ Lumen output based on 5 W option

Dynamic Color ²	Transparent Flat Lens		Diffused Dome Lens		
	Lumen Output (Im)	Efficacy (Im/W)	Lumen Output (Im)	Efficacy (Im/W)	
RGBA	215	48	130	29	
RGBW (4,000 K) with Royal Blue	220	50	130	30	

 $^{\rm 2}$ Lumen output based on 5 W option





Electrical

Power Consumption	3 W, 5 W per pixel
Lifetime	> 60,000 hrs (B10, L70, TM21 Reported)
Input Voltage	30 to 48 Vdc
Thermal Management	CoolDrive $^{\mathrm{m}}$ onboard thermal monitoring and control

Control

Control	
Interface	Lumascape PowerSync ™
Protocols ¹	DMX/RDM, Artnet, sACN
PWM Frequency	20 kHz flicker-free dimming to 0.05%
RDM Functionality	PowerSync enabled Lumascape luminaires are shipped with a default RDM personality which provides smooth dimming control. For different dimming characteristics or to enable other special functionalities, the default personality can be changed through industry standard DMX/RDM.

¹ Some protocols require additional hardware. For more information and other available protocols contact Lumascape.

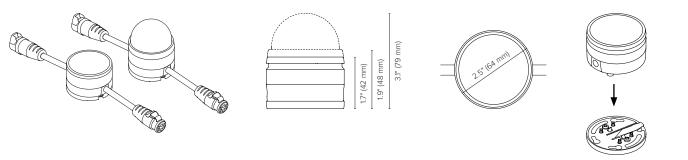
Physical

Housing	Marine-grade die-cast aluminum		
Optics	Transparent flat lens with OptiClear™ glass or diffused dome lens with diffused UV-stablized polycarbonate dome featuring UVShield™ technology		
Finish	Superior 9-step powder-coating process, including marine-grade epoxy undercoat and polyester top coat		
Installation	Surface-mounted		
Adjustable	Constant torque adjustable luminaire head		
Ambient Operating Temperature	-40°F to 122°F (-40°C to 50°C)		
Surface Temperature	≤138°F (59°C)		
Weight	4.5 lb (2.0 kg)		

Certification & Compliance

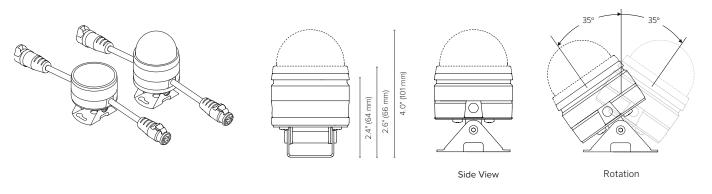
IP Rating	IP66 / IP67 (Passes IP68 Test)
IK Rating	IK7 (Flat Lens – Transparent) IK9 (Dome Lens – Diffused)
Vibration Resistance	3G Rating (ANSI C136.31)
Environment	Dry, Damp, Wet locations
Certifications	UL, CE, UKCA, RCM, FCC

Type S: Surface Mount (Side Entry Only)

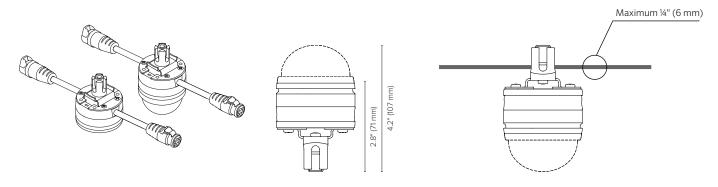


Preinstallation plate included

Type A: Adjustable Bracket (Side Entry Only)



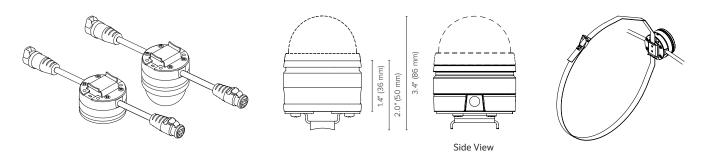
Type C: Catenary Mount (Side Entry Only)



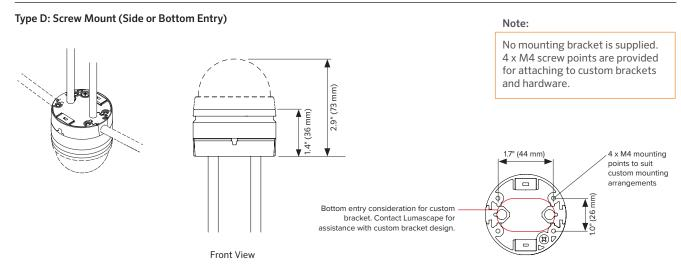
Catenary wire or cable ties not included

Dimensions

Type F: Strap Mount (Side Entry Only)

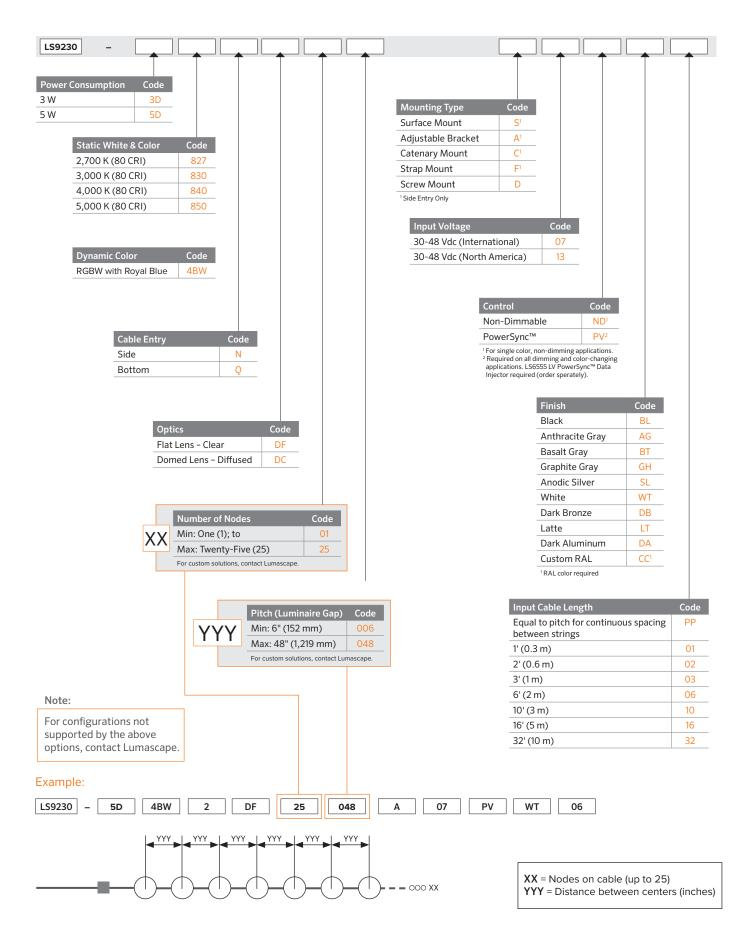


Strap not included

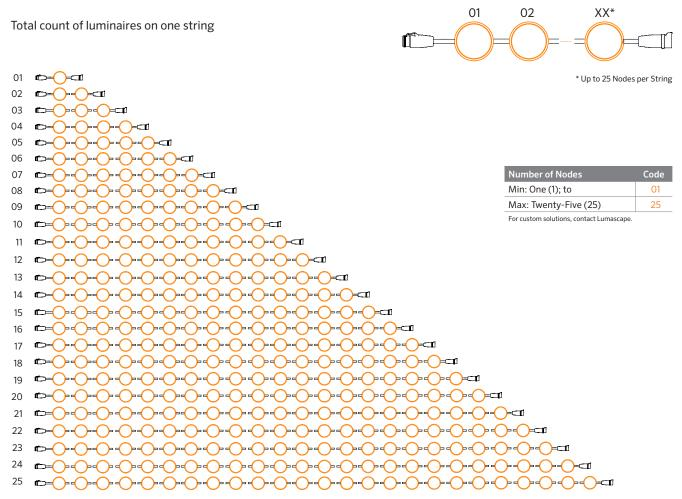


Mounting View

Specification Matrix

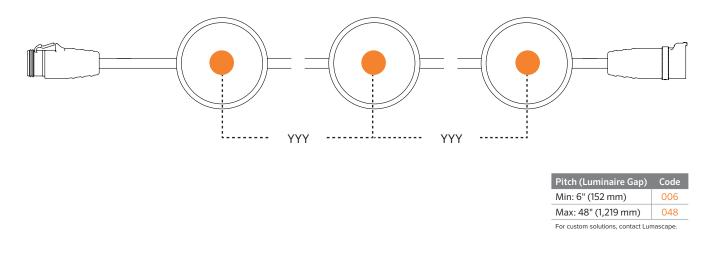


Number of Nodes



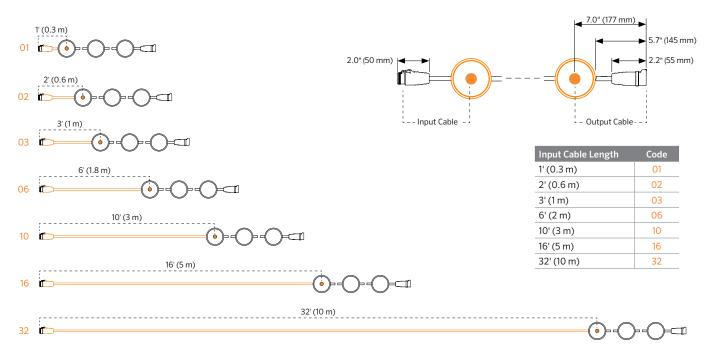
Pitch (Luminaire Gap)

Measured from the center of the light source to the center of the next light source.



Input Cable Length

An input cable is measured from the input plug to the center of the first luminaire.

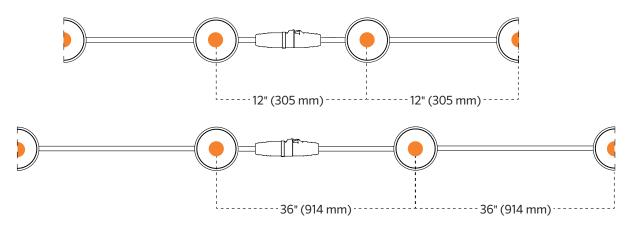


Input Cable: Constant Pitch Option (PP)

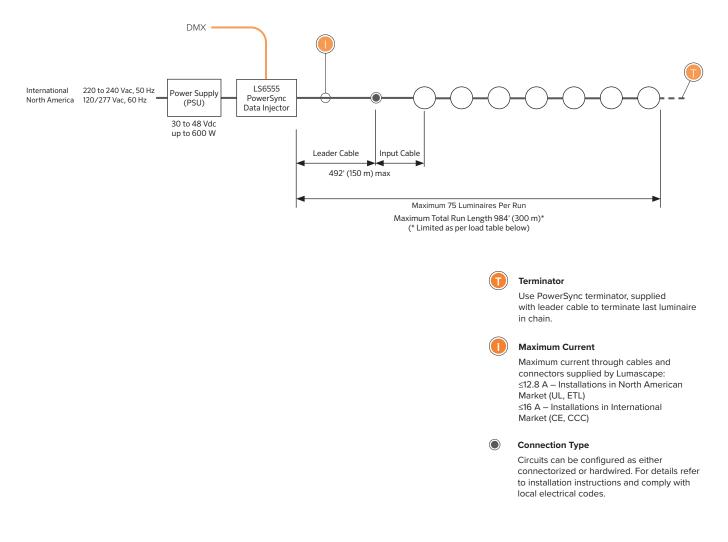
Measured from the center of the light souce from the last luminaire on the previous string to the center of the first light source on the next string.



Input Cable: Constant Pitch (PP) Examples



Network Topology: Low Voltage 30-48 Vdc Dimmable and Color-Changing via PowerSync™5



Maximum Circuit Load Table

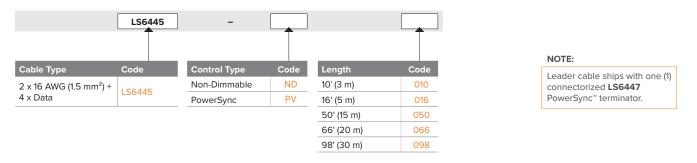
			Supported	Nodes Per Power S	upply (PSU)	
Power Consumption	Max Leader Cable Length from LS6555 to first fitting	120 W	240 W	320 W	480 W	600 W
	164' (50 m)	15	30	40	50	50
5 W/Node	328' (100m)	15	25	30	35	35
	492' (150 m)	15	25	25	30 35 25 25	25
3 W/Node	164' (50 m)	30	55	65	75	75
	328' (100m)	25	45	50	50	50
	492' (150 m)	25	40	40	40	40

Values in the above table show the maximum circuit loading per 48 V circuit and based on 4.9' (1.2 m) pitch. Circuits are limited to maximum 12.8 A. For non-continuous runs, contact Lumascape for details.

Connectorized Accessories

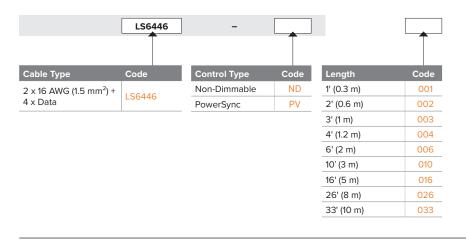
Leader Cables - Low Voltage 30-48 Vdc

2-core, 16 AWG (1.5 mm²) plus 2 twisted pairs 23 AWG (0.34 mm²) leader cable suitable for use in CE and UL installations. Compatible with all luminaires with Type 43 connectorized supply cable options. Supplied fitted with an IP68 connector for pairing with the first connectorized luminaire in a Powersync[™]5, Low Voltage circuit. Comes complete with a matching End of Circuit, Powersync5, Low Voltage, Terminator Plug.



Jumper Cables – Low Voltage 30-48 Vdc

2-core, 16 AWG (1.5 mm²) plus 2 twisted pairs 23 AWG (0.34 mm²) jumper cable suitable for use in CE and UL installations. Compatible with all luminaires with Type 43 connectorized supply cable options. Supplied fitted with an IP68 connector for pairing with the first connectorized luminaire in a Powersync5, Low Voltage circuit.



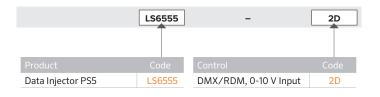
Connectorized Accessories

Terminators

Product	Code
PowerSync [™] Terminator Connectorized, Low Voltage 30 to 48 Vdc (CE, UL)	LS6447

PowerSync[™] Low Voltage 30 to 48 Vdc Data Injector

Translates control signals into a digital format, delivering integral power and data to intelligent LED luminaires. This allows highly granular addressing and high-speed digital control of every luminaire, using only three wires. The data injector is DIN rail mountable designed to be installed in a switchboard, next to the power supply and circuit breaker that is supplying power to the controlled lighting circuit. Accepts a growing list of standard protocols (0-10 V, DMX/RDM) for simple integration with a wide selection of control systems using these industry standard protocols.

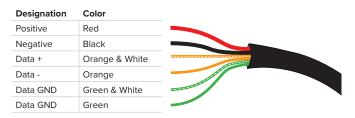


NOTE: PowerSync Data Injector ships with three (3) hardwired terminators and one (1) hardwired DMX terminator.

NOTE:

Luminaire Wire Color & Designations

Low Voltage 30 to 48 Vdc



PowerSync Terminator ships with every **LS6555**. Order separately for spare parts only.